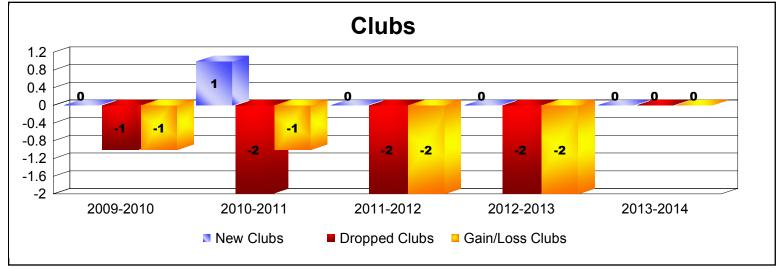
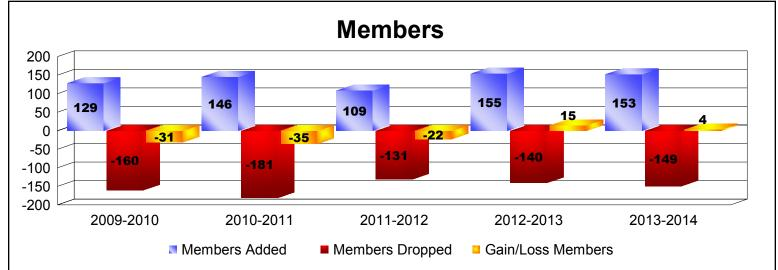
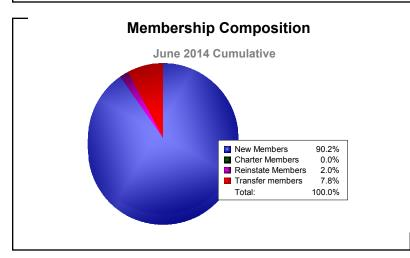
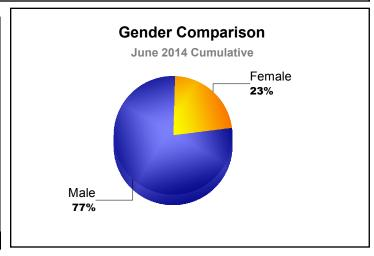
District 201C1 As of June 2014 Cumulative

Year	New Clubs	Dropped Clubs	Gain/ Loss Clubs	New Members	Charter Members	Reinstate Members	Transfer Members	Total Member Added	Total Members Dropped	Gain/ Loss Members
2009-2010	0	-1	-1	117	0	2	10	129	-160	-31
2010-2011	1	-2	-1	108	22	0	16	146	-181	-35
2011-2012	0	-2	-2	88	0	1	20	109	-131	-22
2012-2013	0	-2	-2	140	1	1	13	155	-140	15
2013-2014	0	0	0	138	0	3	12	153	-149	4
Average	0	-1	-1	118	5	1	14	138	-152	-14









MBR0065 Page 1 of 1 9/2/2014 12:30:01PM